

Presenting is a Skill... Developed through Experience and Training.






#### **Know Your Audience**





#### **Powerful Opening Statement**

30-60 Seconds to gain their attention






## **Compelling Content**

- > Three Key Messages
- > Repeatable Statistics
- > Tell a Story
  - Why is it important
  - Use other sources
  - Paint the Picture









# When The News Is You





#### Plan Ahead

- ➤ Ask for Questions in Advance
- > Prepare Visuals
- ➤ Three Key Messages
- Dress Appropriately
- > Location
  - To Zoom or Not to Zoom





#### **Showtime**

- ➤ Body Language
- ➤ Don't Answer Statements
  - Do correct a wrong statement
- ➤ Don't Speculate or Speak for another group
- > Never Repeat a Negative Statement
- > Remember to ABC
  - No Jargon
  - Three Cs for Controversy



### But. Umm.

Breathe. Think. Answer.





### **Avoiding the Ambush**

Hook. Bridge. Flag.

- ➤ Hooking- Set up the question
- ➤ Bridging- Smooth transition from off topic questions
  - Pro Tip- Use Hands as a guide to A-B-C
- > Flagging- Flag when the answer is one of your key points



# **Bridging Excellence**






# PRACTICE



### Review







If You Can Do This, You Can Do Anything.